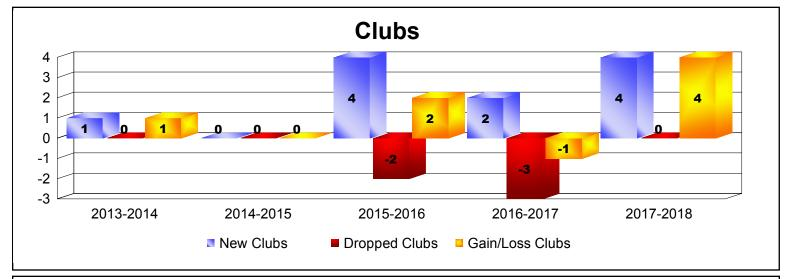
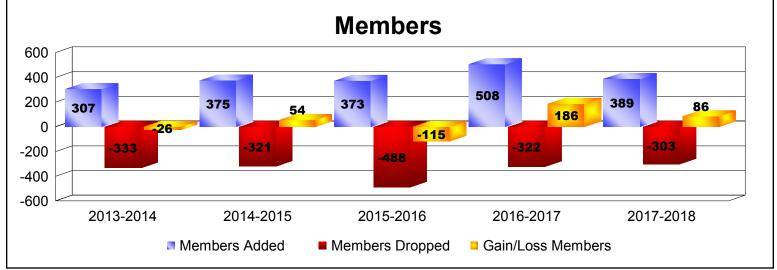
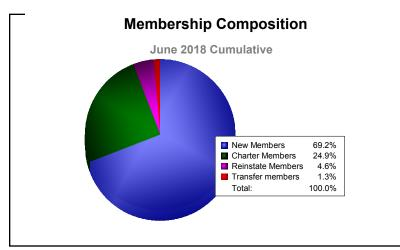
District 320 C

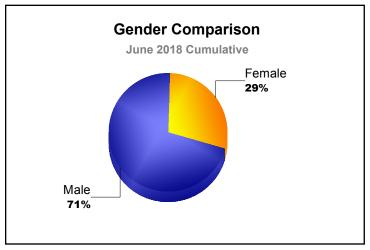
As of June 2018 Cumulative

Year	New Clubs	Dropped Clubs	Gain/ Loss Clubs	New Members	Charter Members	Reinstate Members	Transfer Members	Total Member Added	Total Members Dropped	Gain/ Loss Members
2013-2014	1	0	1	253	38	5	11	307	-333	-26
2014-2015	0	0	0	316	9	42	8	375	-321	54
2015-2016	4	-2	2	261	97	11	4	373	-488	-115
2016-2017	2	-3	-1	355	65	85	3	508	-322	186
2017-2018	4	0	4	269	97	18	5	389	-303	86
Average	2	-1	1	291	61	32	6	390	-353	37









MBR0065 Page 1 of 1 8/27/2018 9:25:41AM